Power entry modules without line filter https://www.schurter.com /PG05

IEC Appliance Inlet C14 or C18 with Line Switch 1- or 2-pole

Screw-on mounting non-illuminated from front side

C14	C18
70° C	70° C



Snap-in version non-illuminated



DC11

Screw-on mounting and line Switch illuminated green

See below: Approvals and Compliances

Description

- Panel mount :
- Screw-on version from front or rear side, snap-in version from front side
- Appliance Inlet protection class I or II , Line Switch 1- or 2-pole
- V-Lock notch standard
- Quick connect terminals 4.8 x 0.8 mm

Unique Selling Proposition

- Ultra compact design
- Line switch for high inrush currents
- Components internally wired
- V-Lock cord retaining

Characteristics

- All single elements are already wired
- Unwired versions available on request
- Line switch non-illuminated or illuminated
- Ideal for application with high transient loads
- Suitable for use in equipment according to IEC/UL 60950
- Other versions on request
- Unwired versions
- Solder terminals
- Line switch with other rocker marking

References

Alternative: version with line filter DC12 Substitute for type KEB1; KEB2; 6010-K

Weblinks

pdf data sheet, html datasheet, General Product Information, Distributor-Stock-Check, Accessories, Detailed request for product, Landing Page

Technical Data

Ratings IEC Ratings UL/CSA Dielectric Strength	10A / 250VAC; 50Hz 15A / 250VAC; 50/60Hz ¹⁾ > 2.5kVAC between L-N > 3kVAC between L/N-PE	appliance inlet/-outlet	C14 / C18 acc. to IEC 60320-1, UL 498, CSA C22.2 no. 42 (for cold conditions) pin-temperature 70 °C, 10A Protection Class I or II
	(1 min/50 Hz)	Line Switch	Rocker switch 1 or 2 pole, non-illumina-
Allowable Operation Tempe- rature	-25 °C to 70 °C		ted or illuminated, acc. to IEC 61058-1 Technical Details
IP-Protection	from front side IP40 acc. to IEC 60529		
Protection against electric	Suitable for appliances with protection		
shock	class I or II acc. to IEC 61140		
Terminal	Quick connect terminals 4.8 x 0.8 mm		
Panel Thickness S	Screw: max 6mm		
	Mounting screw torque max 0.5 Nm Snap-in: 1/1.5/2/2.5/3 mm		
Material: Housing	Thermoplastic, black, UL 94V-0		

¹⁾ Standard version 12 A / special version 15A

Approvals and Compliances

Detailed information on product approvals, code requirements, usage instructions and detailed test conditions can be looked up in Details about Approvals

SCHURTER products are designed for use in industrial environments. They have approvals from independent testing bodies according to national and international standards. Products with specific characteristics and requirements such as required in the automotive sector according to IATF 16949, medical technology according to ISO 13485 or in the aerospace industry can be offered exclusively with customer-specific, individual agreements by SCHURTER.

Connectors | **B.SCHURTER** | 1 |

Approvals

The approval mark is used by the testing authorities to certify compliance with the safety requirements placed on electronic products. Approval Reference Type: DC11

Approval Logo	Certificates	Certification Body	Description
10	VDE Approvals	VDE	Certificate Number: 40007009
c FL us	UL Approvals	UL	UL File Number: E96454
(m)	CCC Approvals	CCC	CCC Certificate Number: 2013010204594013

Product standards

Product standards that are referenced

Organization	Design	Standard	Description
IEC.	Designed according to	IEC 60320-1	Appliance couplers for household and similar general purposes
IEC	Designed according to	IEC 61058-1	Switches for appliances. Part 1. General requirements
(UL)	Designed according to	UL 498	Standard for Attachment Plugs and Receptacles
CSA Group	Designed according to	CSA C22.2 no. 42	General Use Receptacles, Attachment Plugs, and Similar Wiring Devices

Application standards

Application standards where the product can be used

Organization	Design	Standard	Description
IEC.	Designed for applications acc.	IEC/UL 60950	IEC 60950-1 includes the basic requirements for the safety of information technology equipment.
IEC	Designed for applications acc.	IEC 60335-1	Safety of electrical appliances for household and similar purposes. Meets the requirements for appliances in unattended use. This includes the enhanced requirements of glow wire tests acc. to IEC 60695-2-11 or -12 & -13.

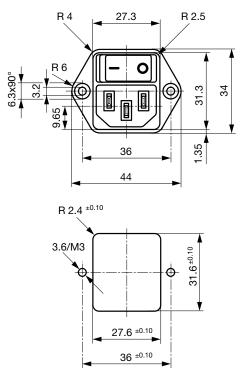
Compliances

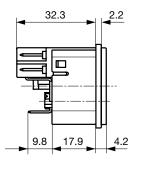
The product complies with following Guide Lines

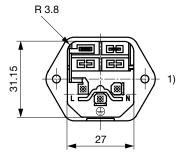
Identification	Details	Initiator	Description
CE	CE declaration of conformity	SCHURTER AG	The CE marking declares that the product complies with the applicable requirements laid down in the harmonisation of Community legislation on its affixing in accordance with EU Regulation 765/2008.
Rohs	RoHS	SCHURTER AG	Directive RoHS 2011/65/EU, Amendment (EU) 2015/863
0	China RoHS	SCHURTER AG	The law SJ / T 11363-2006 (China RoHS) has been in force since 1 March 2007. It is similar to the EU directive RoHS.
REACH	REACH	SCHURTER AG	On 1 June 2007, Regulation (EC) No 1907/2006 on the Registration, Evaluation, Authorization and Restriction of Chemicals 1 (abbreviated as "REACH") entered into force.
V-Lock	Landing Page V-Lock	SCHURTER AG	V-Lock system are based on a matching plug-dose combination. The connector is equipped with a notch intended for use with the latching cordset. The cord latching system prevents against accidental removal of the cordset.
00	White paper Glow wire test	SCHURTER AG	Meets the requirements of IEC 60335-1 for appliances in unattended use. This includes the enhanced requirements of glow wire tests acc. to IEC 60695-2-11 or -12 &-13.

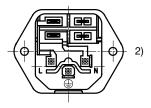
Dimensions [mm]

Screw-on mounting





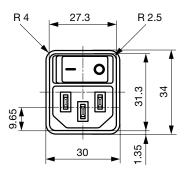


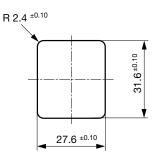


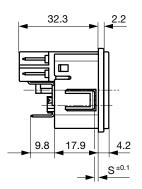
1) 1-pol non-illuminated

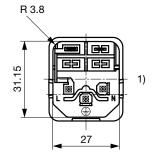
2) 2-pol illuminated, 2-pol non-illuminated

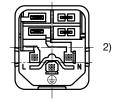
Snap-in mounting











1) 1-pol non-illuminated

2) 2-pol illuminated, 2-pol non-illuminated

Diagrams

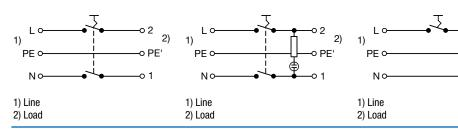
Line switch non-illuminated 2-pole Line switch illuminated 2-pole

Line switch non-illuminated 1-pole

-o 2 2)

• PE'

-0 1



All Variants

Rated Current UL	Protection Class	Panel mounting	Panel Thickness s [mm]	Line Switch	Illumination	Color	Order Number
12	I	Snap-in	1.5	2-pole	•	red	DC11.0021.201
15	I	Snap-in	1.5	2-pole	•	red	DC11.0021.206
12	I	Snap-in	2	2-pole	•	red	DC11.0021.301
12	I	Snap-in	2.5	2-pole	٠	red	DC11.0021.401
12	I	Snap-in	1.5	2-pole	•	green	DC11.0031.201
12	I	Snap-in	2	2-pole	•	green	DC11.0031.301
12	I	Snap-in	2.5	2-pole	•	green	DC11.0031.401
12	I	Snap-in	1.5	1-pole		-	DC11.0001.203
15	I	Snap-in	1.5	1-pole		-	DC11.0001.207
12	I	Snap-in	2	1-pole		-	DC11.0001.303
12	L	Snap-in	2.5	1-pole		-	DC11.0001.403
12	I	Snap-in	1.5	2-pole		-	DC11.0001.201
15	L	Snap-in	1.5	2-pole		-	DC11.0001.206
12	L	Snap-in	2	2-pole		-	DC11.0001.301
12	II	Snap-in	2	2-pole		-	DC11.0001.351
15	L	Snap-in	2.5	2-pole		-	3-107-445
12	I	Snap-in	2.5	2-pole		-	DC11.0001.401
12	I	Snap-in	3	2-pole		-	DC11.0001.501
12	I	Screw	-	2-pole	•	red	DC11.0021.001
15	I	Screw	-	2-pole	٠	red	DC11.0021.006
12	I	Screw	-	2-pole	•	green	DC11.0031.001
12	I	Screw	-	1-pole		-	DC11.0001.003
15	I	Screw	-	1-pole		-	DC11.0001.007
12	I	Screw	-	2-pole		-	DC11.0001.001
15	I	Screw	-	2-pole		-	DC11.0001.006

Most Popular.

Availability for all products can be searched real-time:https://www.schurter.com/en/Stock-Check/Stock-Check-SCHURTER

With screw mounting on PCB, 2 screws are included

All variants according VDE (ENEC 10) approved for 10 A

Packaging unit

50 Pcs

0859.0047 4311.9403

4700.0001

4700.0002

Accessories

	Description
1 Barrow In In In	Wire Harness Wire harness for SCHURTER products

Assorted Covers Rear Cover





Cord retaining kits Cord retaining strain relief

Flat head, A Countersunk, B

Mating Outlets/Connectors

Category / Description

Appliance Outlet Overview complete

4787, Mounting: Screw-on mounting, Appliance Outlet: IEC Solder terminals, 10 A, Suitable for appliances with pro- tection class I	4787
4788, Mounting: Snap-in version, Appliance Outlet: IEC Solder terminals or quick connect terminals, 10 A, Suitable for appliances with protection class I	4788
IEC Appliance Outlet F or H, Screw-on Mounting, Front Side, Solder, PCB or Quick-connect Terminal	5091
Appliance Outlet further types to DC11	

Connector Overview complete



- Ol

4022 Mounting: Power Supply Cord, 3 x 1.5 mm², Screw clamps, Connector: IEC C1340224782 Mounting: Power Cord, 3 x 1 mm² / 3 x 18 AWG, Cable, Connector: IEC C1347824012 Mounting: Power Supply Cord, 3 x 1 mm², Screw clamps, Connector: IEC C1340124785 Mounting: Power Cord, 3 x 1 mm² / 3 x 18 AWG, Cable, Connector: IEC C1347854300-06 Mounting: Power Cord, 3 x 1 mm² / 3 x 18 AWG, Cable, Connector: IEC C134300-064300-06 Mounting: Power Cord, 3 x 1 mm² / 3 x 18 AWG, Cable, Connector: IEC C134300-06Connector further types to DC11...

Power Supply Cord Overview complete

Cord Sets 10 A, Europlug, 2.5 m, Connector IEC C13, H05VV-F3G1.0, black	6004.0215
Cord Sets 10 A, Europlug, 2.5 m, Connector IEC C13, H05VV-F3G1.0, black	6003.0215
Power Supply Cord further types to DC11	

Mating Outlets/Connectors shuttered



Power Cord Overview complete	
VAC13KS, Overview, V-Lock cord retaining, diverse Connector IEC C13, diverse, black	VAC13KS
VAC17KS, V-Lock cord retaining, diverse m, Connector IEC C17, diverse, black / grey / white	VAC17KS
Power Cord further types to DC11	